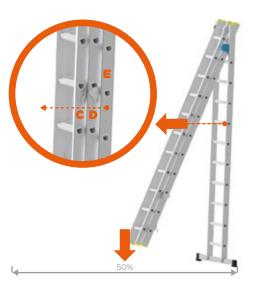


COMBINATION LADDER USER INSTRUCTIONS



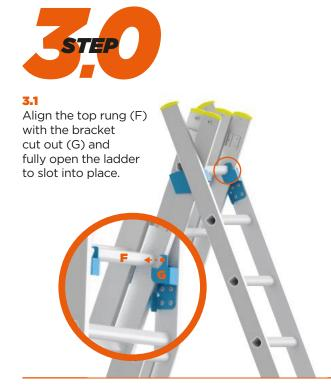


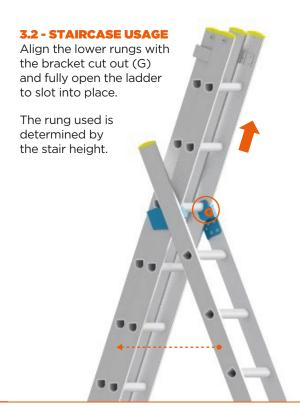
Undo the ladder lock to the middle section, by moving it from position A to B.





Lift the top two ladder sections (C+D), and separate from the third section (E) by half the full width.





STAIRCASE USAGE HOW-TO

EXAMPLES

When extending the ladder on stairs, always leave a minimum of a two rung overlap beneath the bracket (G).

Warnings

- + Always ensure the ladder locks are engaged once the ladder is extended.
- **DO NOT** stand on the top five rungs when the ladder is extended.







LFI - Ladder & Fencing Industries (Newent) Ltd. Horsefair Lane, Newent, Gloucestershire GL18 1RP

Email: info@lfi-ladders.co.uk





















